Noise Abatement Subcommittee

Review of Noise Complaint Activity

APRIL 25, 2018 Madison, Wisconsin



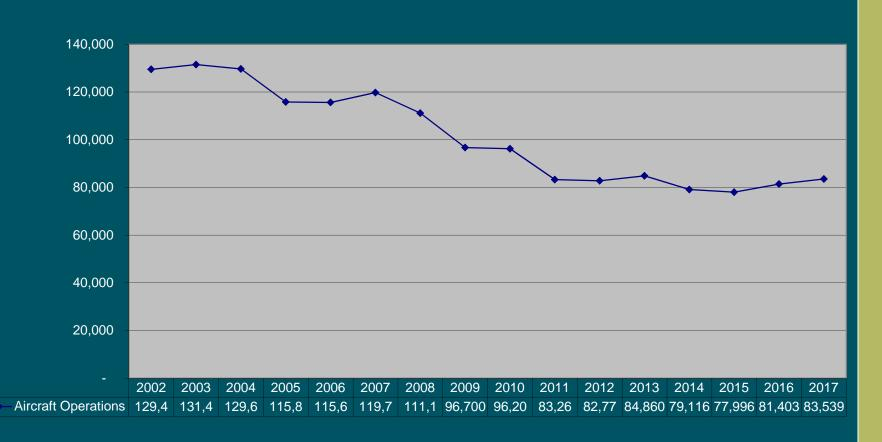
AIRCRAFT MOVEMENTS

OCT 17 – MAR 18

Aircraft Movements	OCT 16 – MAR 17	OCT 17 – MAR 18	% Change
Air Carrier	12,935	15,028	16%
Military	2,130	1,898	-10%
General Aviation	20,726	21,940	6%
Total Movements	36,412	38,940	7%



Aircraft Operations



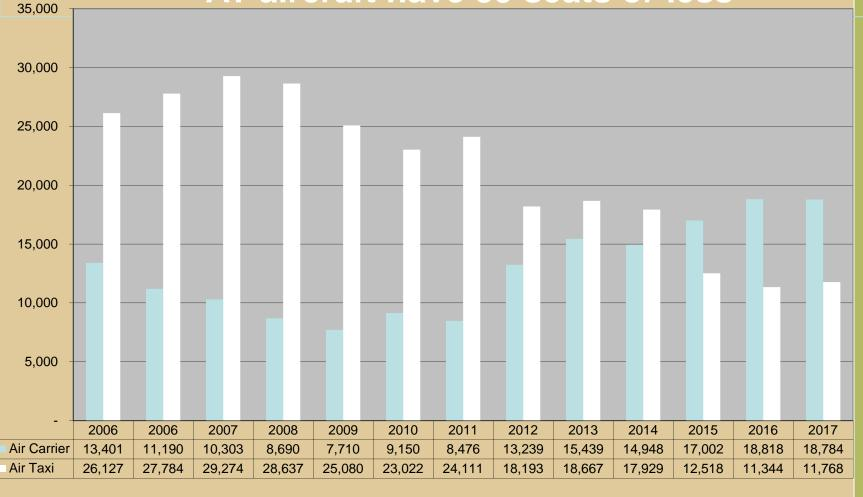


Historical Aircraft Operations by Type



Air Carrier (A-320, B717) vs Air Taxi (CRJ, ERJ)

AT aircraft have 59 seats or less

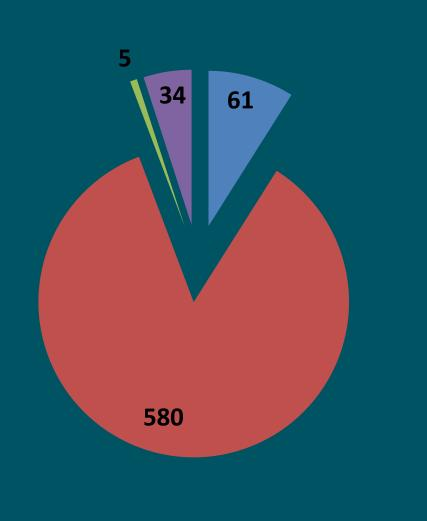


DANE COUNTY REGIONAL

Complaints by Aircraft Type

OCT 17 – MAR 18

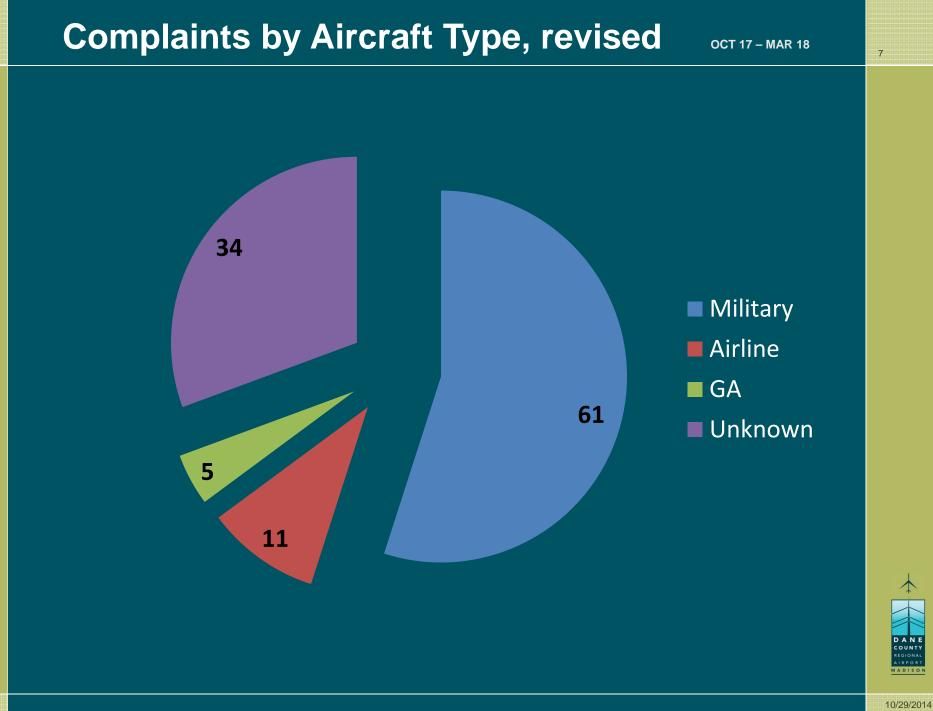
6



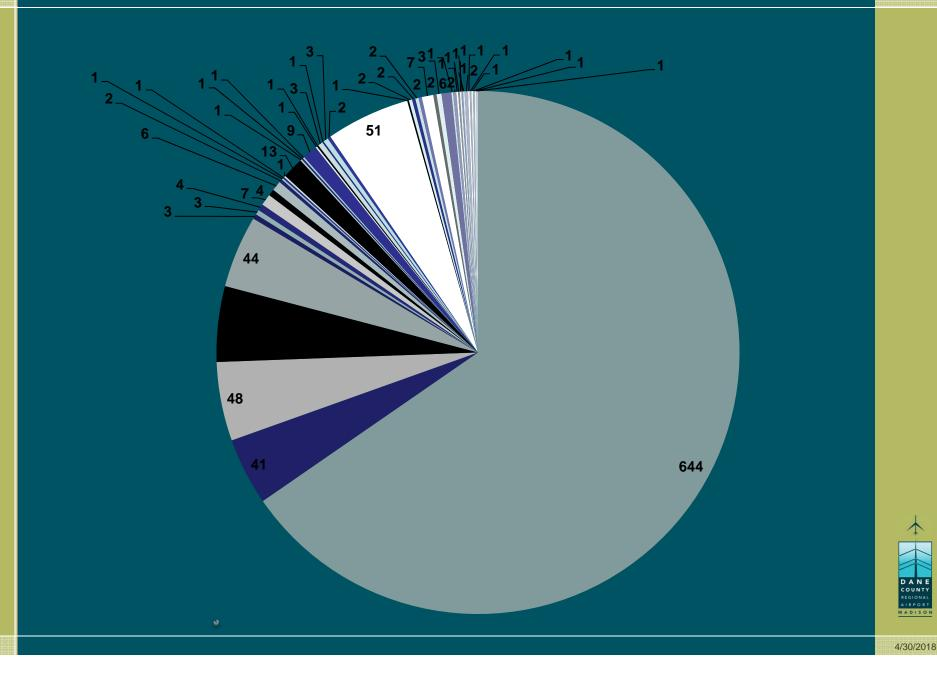
MilitaryAirlineGA

Unknown

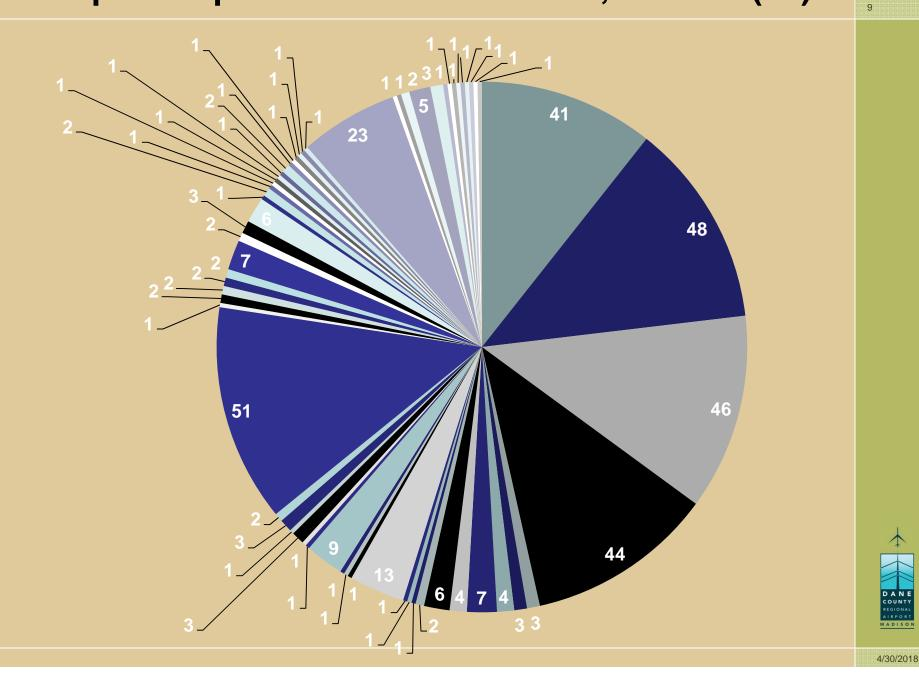




Complaints per Household CY 2017 (68)



Complaints per Household CY 2017, revised (67)



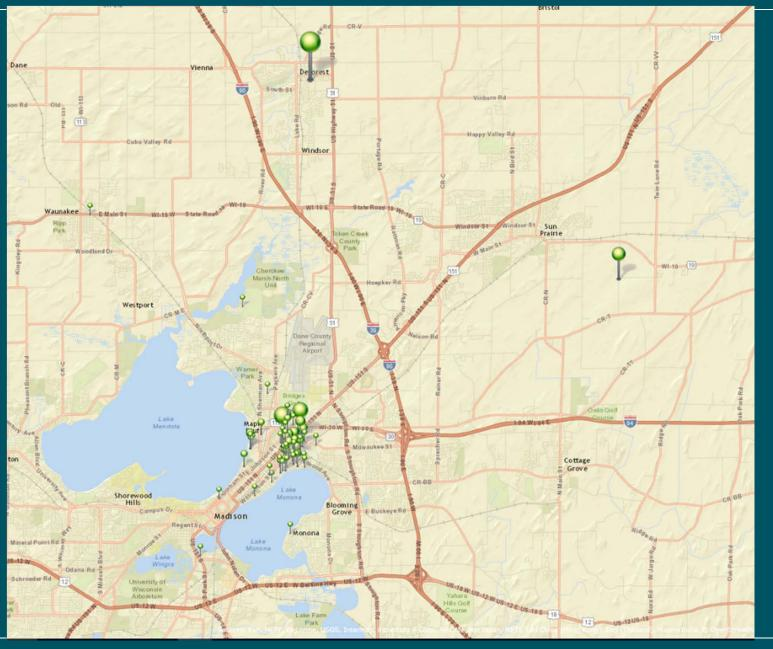
COMPLAINT BY AREA

	OCT 16 –	MAR 17	OCT 17 – MAR 18				
Area	Complaints	Callers	Complaints	Callers			
Blooming Grove	0	0	0	0			
Burke	0	0	0	0			
Cottage Grove	0	0	0	0			
DeForest	114	1	569	1			
Fitchburg	0	0	0	0			
Madison	15	11	105	22			
Marshall	2	2	4	1			
Middleton	0	0	0	0			
Monona	1	1	0	0			
Sun Prairie	2	1	3	2			
Windsor	0	0	0	0			
Verona	0	0	0	0			
Waunakee	0	0	0	0			
Total	163	15	681	26			



COMPLAINT LOCATIONS

OCT 17 - MAR 18



D A N E COUNTY REGIONAL AIRPORT

10/29/2014

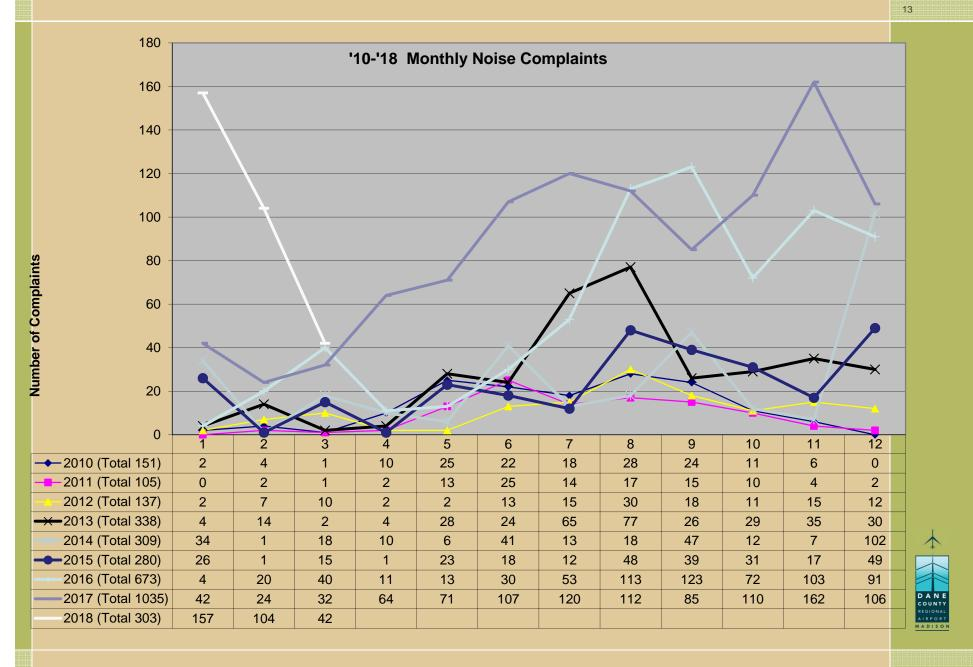
NOISE COMPLAINT CALLS

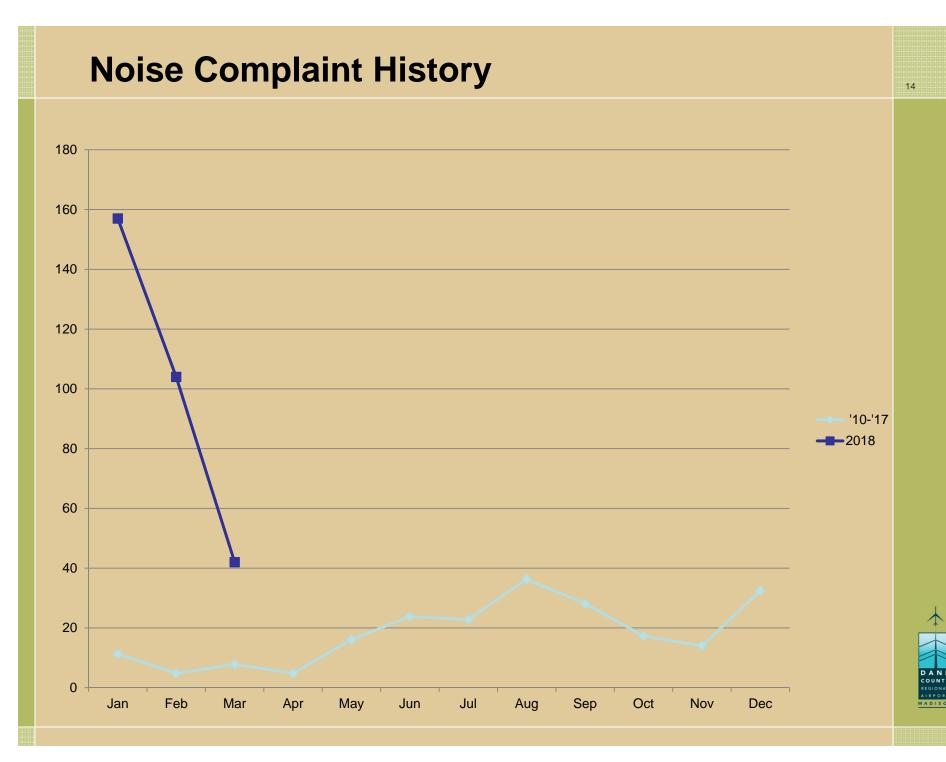
OCT 17 – MAR 18

	ОСТ	NOV	DEC	JAN	FEB	MAR	TOTAL
DAY	38	<mark>85</mark>	36	46	33	26	<mark>264</mark>
NIGHT	72	77	70	111	71	16	417
TOTAL	110	1 <mark>62</mark>	106	157	104	<mark>42</mark>	681

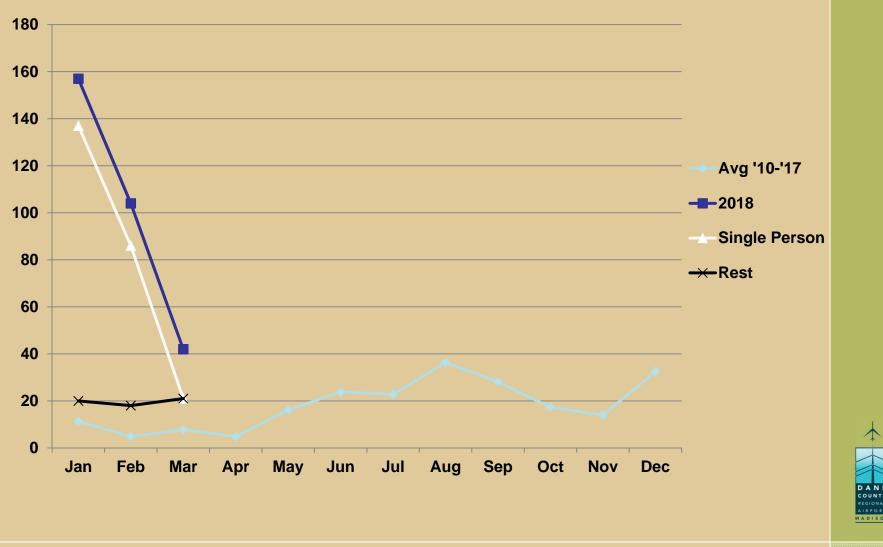


2010 - 2018 Noise Complaint History





Noise Complaint History



4/30/2018

	, -	2	З	4	5	9	7	œ	ര	10	11	12	13	14	15	16	17	18	19	20	21	22	23	24	25	26	27	28	29	30	31
O C T	U	A A A A	U U M		A M M			A U U U	U U			U A					U		G	U		M M								1	
	6	6	7						3				11	5		4	16									2		7	12	1 2	4
N O	Μ	U	G	Μ		Μ						Μ	G	Μ						U						А	М	М			
V	8	4							1	3	4		5	1 8	9	8	38		1 2	9		1 0	1			1 1		3	3	2	
D E C		U U M M M											U							M M	M M	M M	G				Μ	Μ			
	6	3	1 6	5	3		2					4	9		7		16	1 1	1	1								6			
J A N			Μ	M M		U 4	3	U 1	2	5	M 3			3	1	U U M		U U U 2		8				9	U 7	M M A 1	5			4	5
						-	0	0	5	0	5			6				2		U				5	,	1	0			-	J
FΕB		U 3	U M 1		3	6	M M M	5				8	A 3	M U 9	M M M U	1	4	1				4		1		7	M M 1 3	MM 3			
M A R	M 2	3	M M M A	М 3	6	0	4 M	5				M	U M	9	0		4	1	2	М	Μ	4			4	,	3	MM MM UU UU			
A		irlin	e; C			ene	ral /	Avi	atic	n;	H =	Mi	litary	/ He	elico	pte	r; M	= N		ary	Fixed	M b	/ing	ı; U		Jnki		'n			

Wisconsin Wind Data*

Month	Prevailing Wind	Greater than 5 kts
Jan	WNW – 11.5	94.0%
Feb	WNW – 12	93.4%
Mar	NW – 13	93.9%
Apr	S – 11.4	93.6%
Мау	S – 10.4	93.0%
Jun	S – 9.7	91.6%
Jul	S – 9.2	90.1%
Aug	S – 9.1	88.9%
Sep	S – 9.8	90.1%
Oct	S – 10.4	92.2%
Nov	S – 10.7	94.3%
Dec	WNW – 12.4	94.0%
Annual	S – 12.4	92.4%



NOISE ABATEMENT COMPLIANCE AUDIT

WEATHER / RUNWAY DATA	
WINDS AT 5 KNOTS OR HIGHER ¹	86.98%
VISIBILITY AT 5 STATUTE MILES OR LESS	8.23%
RUNWAYS CLOSED ²	18/36 = 41:25 3/21 = 192.25 14/32 = 225.50

¹ - Based on METAR weather observations at the time of recorded aircraft operations.
² - Runway closures primarily due to snow and ice control procedures



NOISE ABATEMENT COMPLIANCE AUDIT

RUNWAY USE	
Aircraft observed departing to the North	42.36%
Aircraft observed arriving from the North	37.92%
Aircraft observed departing to the South	54.77%
Aircraft observed arriving from the South	51.30%

PASSUR FLIGHT TRACKING

7,556 operations recorded by Passur flight monitoring system



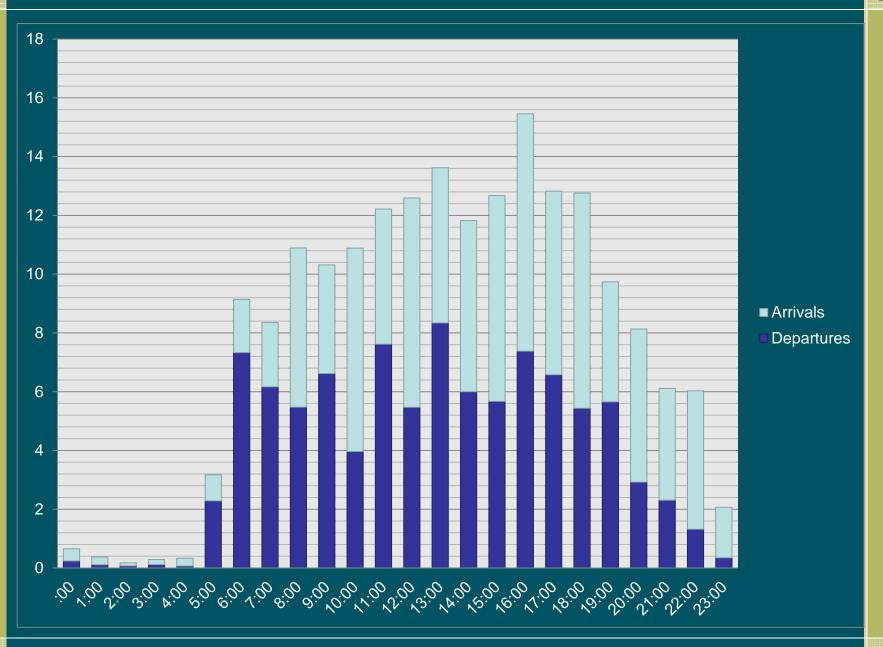
NOISE ABATEMENT COMPLIANCE AUDIT

* * With 100% compliance of Noise Abatement Procedures, there are times aircraft are required depart to the south and arrive from the south. * *

RUNWAY USE FACTORS										
	Wind	Visibility	Ceiling							
South Departure	73.46%	15.91%	0.00%							
South Arrival	71.61%	7.73%	31.80%							

** Safety, traffic, airline requirements, and weather are all components which are factored into a pilot's decision when landing and taking off. **

AVERAGE HOURLY OPERATIONS



21

DANE

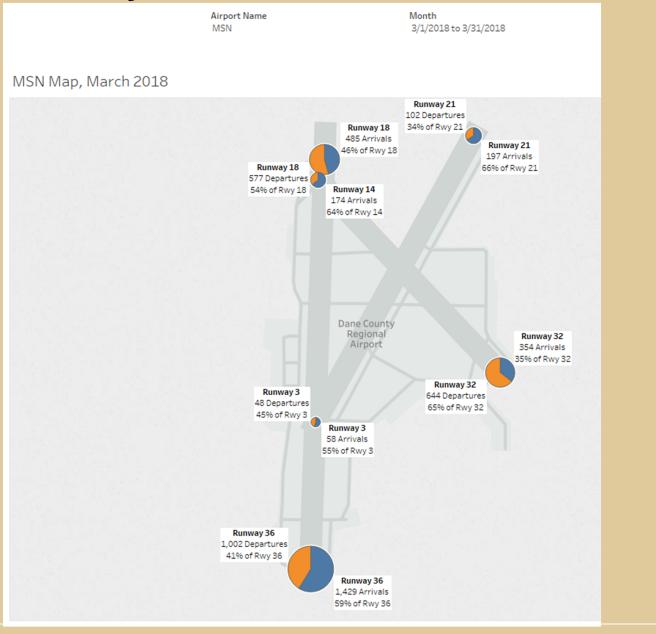
OCT 17 - MAR 18

24 Hour Aircraft Noise Line: 246-5841

Online Form: http://www.msnairport.com/community/noise.aspx Madison Automated Weather: 249-0615



FAA Runway Data



23

DANE

